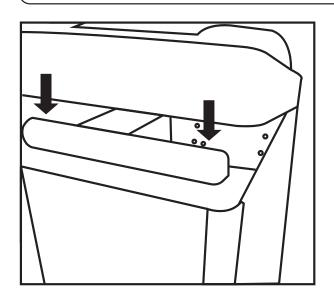
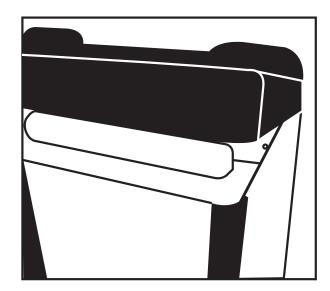
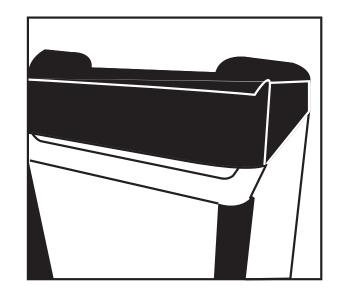


## SANI-WIPE DISPENSER INSTRUCTIONS

Press on lid until you feel/hear it snap onto the frame







Roller holder shelve. Remove shelve for added storage below.



